

# **PRODUCT DATASHEET**SURFACE-C LED 24 W 3000 K

# **LEDVANCE SURFACE CIRCULAR LED | LED wall and ceiling luminaires**



#### **AREAS OF APPLICATION**

- Corridors
- Stairways
- Bathrooms
- Foyers

#### **PRODUCT BENEFITS**

- High luminous efficacy
- Energy savings of up to 55 % compared to conventional luminaires
- Easy and quick installation
- Very homogenous light
- LED protected for safe installation
- 3 years guarantee

#### **PRODUCT FEATURES**

- Beam angle: 120°

Type of protection: IP44Impact resistance: IK03

- Metal housing, PMMA cover
- Ambient temperature in operation: -20...+40 °C
- Versions with movement and daylight sensor available (microwave sensor)



# **TECHNICAL DATA**

# Electrical data

Nominal wattage	24.00 W	
Operating mode	Electronic control gear (ECG)	
Nominal voltage	220240 V	
Power factor λ	>0.5	
Mains frequency	50/60 Hz	

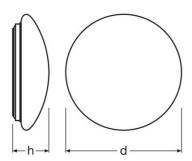
#### Photometrical data

Color temperature	3000 К	
Luminous flux	1920 lm	
Luminous efficacy	80 lm/W	
Standard deviation of color matching	≤5 sdcm	
Light color (designation)	Warm White	
Color rendering index Ra	>80	

# Light technical data

Beam angle	120 °

# Dimensions & weight



Diameter	400.0 mm
Height	120.0 mm
Product weight	708.00 g

# Colors & materials

Body material	Steel
Housing color	White
Product color	White

# Temperatures & operating conditions

Ambient temperature range	-2040 °C
Lifespan	
Lifespan L70 at 25 °C	50000 h
Lifespan L80 at 25 °C	30000 h
Lifespan L90 at 25 °C	15000 h
Number of switching cycles	50000

# Additional product data

Mounting type	Surface
Mounting location	Ceiling / Wall

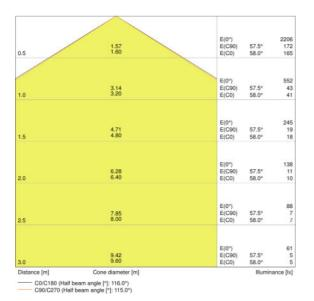
# Capabilities

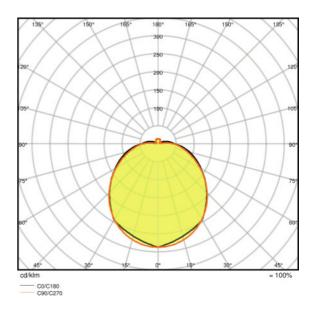
Dimmable	No	
Type of connection	Terminal, 3-pin	
LED module replaceable	Not replaceable	

#### Certificates & standards

Protection class IK (shock resistance)	IK03	
Photobiological safety group	RG 0	
Protection class	I	
Type of protection	IP44	
Standards	CE/CB/TÜV SÜD/EAC/RoHS	

#### **Light Distribution**





LDC typ polar LDC typ cone

#### **LOGISTICAL DATA**

Product code	Product description	Packaging unit (Pieces/Unit)	Dimensions (length x width x height)	Volume	Gross weight
4058075000780	SURFACE-C LED 24 W 3000 K	Shipping carton box 5	700 mm x 450 mm x 460 mm	144.90 dm³	6022.00 g

The mentioned product code describes the smallest quantity unit which can be ordered. One shipping unit can contain one or more single products. When placing an order, for the quantity please enter single or multiples of a shipping unit.

#### **REFERENCES / LINKS**

For Guarantee see

www.ledvance.com/guarantee

#### **DISCLAIMER**

Subject to change without notice. Errors and omission excepted. Always make sure to use the most recent release.